

## **Royal North Shore Hospital Visitor Map**

Updated November 2015





<u></u>













## Welcome to RNSH

15 min drop-off and pick-up parking is available at the Main Entry & Emergency.

**\*\*** 

**\*\*** 

- Best parking for patients & visitors is P2.
- Parking Office is in P2 car park.
- Meter parking also available.



One

Main

entry

Parking

Office

广





**Douglas** Building

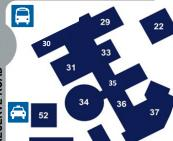








Oval



15min P

局。

Hosp<u>ital</u>

\$

Ambulatory

Care Centre Level 3 via main entry



EILEEN ST



ST LEONARDS **STATION** 



**PACIFIC HWY** 



**KEY** 







InfraShore

Complimentary map proudly

provided by www.infrashore.com.au









- P2 Main car park
- Disabled parking
- Meter parking
- 1 hour parking
- Up to 5 hours parking
- 15 min parking Pedestrian entry

- Patients and visitors please use P2 car park.
- Concession card holders use P2 car park.
- Meter parking is available in marked areas.
- Disabled parking is available in all meter parking areas and multi-storey car parks. Disabled parking permit must be displayed if you're parking in a disabled bay. Ask for a disabled parking information map at the Information Desk or Parking Office, or visit the website.
- Parking fees apply at RNSH and adjacent Council areas. Check signs for fees and time limits.
- Bicycle parking available in P2 and P1.



## **RETAIL SERVICES AT RNSH**

Sometimes a hospital can seem like a home away from home, for staff as well as patients. When you need a meal, or to get things done, the new hospital has a range of convenient new retail services.





Convenience Store Newspapers, magazines, books, foods, keys, shoe repairs, dry cleaning, gifts



Aunty Poppy's Flowers 9460 8401 Hospital Ext. 50029



The Green Shop
Organic food, coffee & snacks



Main Hospital Level 3

Australia Post 9436 4875
Postal & banking services



RNSH Pharmacy 9460 9996
Diabetes Australia agent



Intensive Hair & Beauty 8090 3583 or ext. 50030



Independent Living Specialists 9436 4440

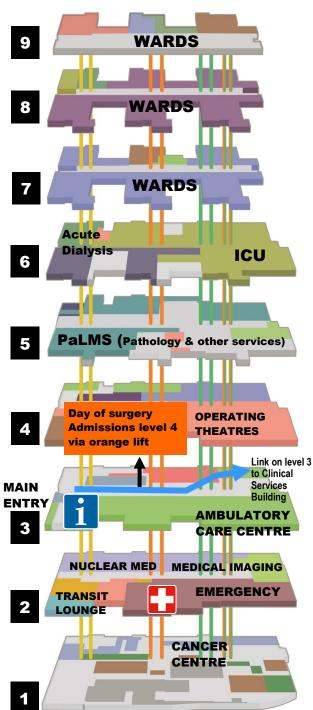


**ATM** 

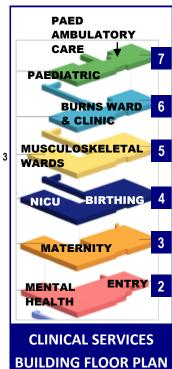


**Volunteer Shops** 

Community Health Centre Emergency Dept Clinical Services Building



Admissions >	4
Acute Dialysis Unit	6A
Acute Post Acute Care	2
Allied Health gym	7
Ambulatory Care Centre	3
APAC Clinic	2
Audiology	3
Birthing Suites in CSB	
Bone Densitometry	3
Burns Ward & Clinics in CS	В
CADE Clinic	3
Cancer Centre >	1
Cansupport	1
Cardiac Cath Labs	4



4	Nuclear Medicine	2
3	Nutrition Services	3
pty	Occupational Therapy	3
1	Opthalmology	3
	Orthopaedic	3
	Paediatric Ambulatory	
·	Pain Management - now in	
2	Douglas Building	
6B	Palliative Care	1
3	Parenting rooms	3
4	Pathology Collection	3
3	Patient Enquiries	3
1	Patient Representative	3
3	PECC	2
3	Pharmacy - Main	1
·	Pharmacy	
6	Physiotherapy	3
4	Physio gym	3
	Podiatry	3
	Pre-admission Clinic	3
	Radiation Oncology >	1
3	Respiratory Function Labs	8
5	RNS Executive	2
1	Security	3
3	Security after hours	2
	Sexual Assault	2
3	Short Stay Surgical	4
2	Sleep Lab	8
3	Speech Pathology	3
	Spinal & Dressing Clinic	3
	Sterilising Services	5
	Switch	2
3	-	
3	Transit Lounge	2
3 3 4	Urology (ACC) Wig Library	3
	3 ppty 1 1 1 3 3 3 4 3 5 1 3 5 1 3 2 1 3 2 1 1 3 1 2 1 1 3 1 1 3 1 1 3 1 1 1 1	Nutrition Services  Occupational Therapy  Opthalmology  Orthopaedic  Paediatric Ambulatory Care in CSB  Pain Management - now in Douglas Building  Palliative Care Parenting rooms  Pathology Collection  Patient Enquiries  Pecc Pecc Pharmacy - Main Pharmacy Physio gym Podiatry  Pre-admission Clinic Radiation Oncology Physion Sexual Assault Short Stay Surgical Spinal & Dressing Clinic